

## Products Guide



Banlaw can provide you with innovative, integrated and secure refuelling and hydrocarbon management systems to help you to control costs and ensure fuel security.

This Australian company has more than 30 years experience in the design, manufacture and implementation of world class hydrocarbon management systems for the mining, rail, fleet and port industries. It currently exports to 25 countries.

Banlaw's highly skilled staff have a reputation for technical expertise and a total commitment to quality and service. A commitment to research, development and quality ensures it provides systems and products to the highest standard. Its Quality Assurance System is accredited by Lloyds Register to AS/NZS ISO 9001.

#### Why Banlaw?

Banlaw has the people, products and services to manage all your refuelling and hydrocarbon management needs.

- World best technology patented systems
- Built for tough operating conditions
- Customised, integrated systems and components
- Innovative R&D program
  - Complete range of services and ongoing support.

#### Capabilities

- Audit services
- Consulting services
- Customised refuelling systems
- Customised hydrocarbon management systems
- Refuelling components
- Customised monitoring and reporting systems
- Ongoing technical support
- Maintenance services
- Refuelling facilities management
- Project management
- Diesel meter calibration.





Sample site for illustration purposes only



#### Fuel**Track**™

Precise monitoring, reconciliation and centralised reporting of fuel use.

#### Banlaw Fuel Track™

Be in control. Save money.

Being able to secure and track fuel use is vitally important, particularly with high fuel prices.

Banlaw FuelTrack<sup>™</sup> enables the precise monitoring, reconciliation and centralised reporting of any machine or vehicles' fuel or liquid use.

The system is readily adaptable to track, control and record the use of all hydrocarbons dispensed by vehicle, tank and distribution point. Vehicles and contractors are automatically identified by a range of different ID mechanisms including smart keys or Auto ID dry break nozzles and receivers.

Fuel **Track's**<sup>™</sup> user friendly reporting system creates information rather than data, making it a powerful money saving, management tool for business.

#### FuelTrack<sup>™</sup> assists with:

- fuel security
- environmental compliance
- stock reconciliation
- maintenance scheduling
- cost analysis
- the calculation of burn rates
- fuel ordering and
- claiming tax credits.







Fuel Track<sup>™</sup> can help with compliant management for fuel tax credits and carbon trading schemes. It is accredited by the Australian Government's National Measurement Institute.

## Fill**Safe**™

Ensure zero overfill and zero tank pressure in any environment.

## Banlaw Fill**Safe**™

Transfer fuel safely and efficiently.

Banlaw FillSafe™ ensures zero overfill, zero tank pressure and zero spillage during refuelling in any environment. Rates of 1000 litres (265 gallons) per minute can be achieved with no increase in tank pressure.

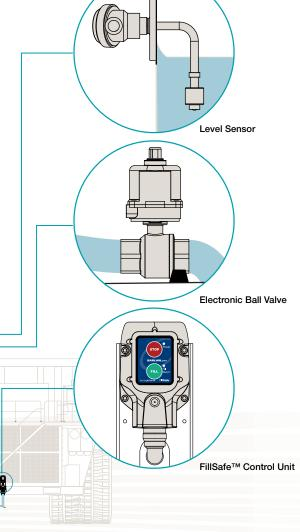
Fill**Safe**™ works on a variety of mining and rail equipment including locomotives, excavators. haul trucks, and shovels.

The electrical level sensor on the fuel tank ensures automatic termination of fuel flow once the tank is full. FillSafe $^{\text{TM}}$  removes the guesswork and manual checking of tank levels.

The leak free connection between nozzle and tank also prevents contaminants entering the fuel tank - delivering improved performance outcomes and reduced downtime for each machine.



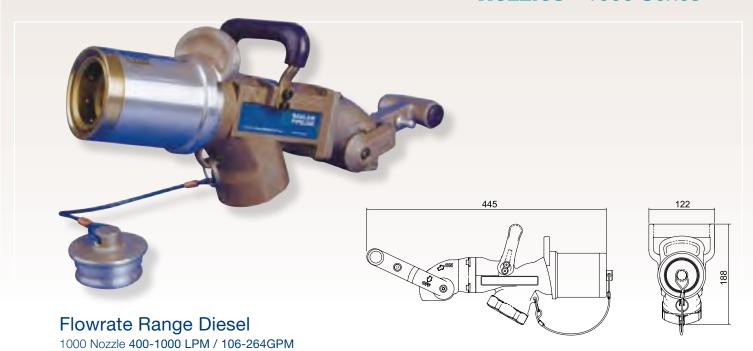
BFS - ZP2R



The associated diagram is for illustration purposes only and is not to scale

φ

## Nozzles - 1000 Series



#### Toughest

- Patented system built for tough operating conditions
- Stressed and wearing parts manufactured from steel not plastic

#### Safest

- Ergonomically designed easy to use/latch
- Dependable ball locking mechanism means the nozzle cannot 'fly off'
- Automatic shut-off
- Anti-static hose is statically earthed


#### Cleaner Environment

Dry break disconnection minimises leakage

#### Best Investment

- Highest possible flow rates
- Choice of 5 shut-off pressure settings
- Repairable, not disposable
- Compatible with FillSafe<sup>™</sup> and FuelTrack<sup>™</sup> systems

Mass (with plug): 4.3 kg (9.5 lbs)

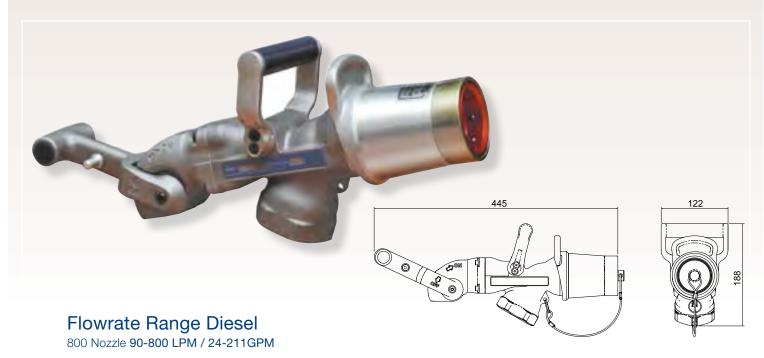


| Q (L/min) | HL (kPa) | Banlaw BAM1000 Series Refuelling Nozzle |
|-----------|----------|---|
| 600       | 123      | Head Loss                               |
| 650       | 135      | 300                                     |
| 700       | 150      | 260                                     |
| 750       | 168      | © 240<br>220                            |
| 800       | 189      | § 200                                   |
| 850       | 212      | B 180<br>H 160                          |
| 900       | 237      | 140                                     |
| 950       | 266      | 100                                     |
| 1000      | 297      | 600 650 700 750 800 850 900 950 1000    |

#### LEGEND:

- 1) All flow tests conducted using DIESOLINE fuel (SG=0.84, 5.5cSt nom.)
- 2) Head Loss (HL) includes Banlaw AUS43 Receiver
- 3) All gauge pressure measured within 2" bore

#### Nozzles - 800 Series



#### Toughest

- Patented system built for tough operating conditions
- Stressed and wearing parts manufactured from steel not plastic

#### Safest

- Ergonomically designed easy to use/latch
- Dependable ball locking mechanism means the nozzle cannot 'fly off'
- Automatic shut-off
- Anti-static hose is statically earthed

#### Cleaner Environment

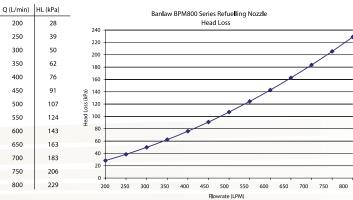
Dry break disconnection minimises leakage

#### Best Investment

- Highest possible flow rates
- Choice of 5 shut-off pressure settings
- Repairable, not disposable
- Compatible with FillSafe™ and FuelTrack™ systems

Mass (with plug): 3.4 kg (7.5 lbs)





- 1) All flow tests conducted using DIESOLINE fuel (SG=0.84, 5.5cSt nom.)
- 2) Head Loss (HL) includes Banlaw AUS23 Receiver (results will vary with other make)
- 3) All gauge pressure measured within 2" bore



#### **Nozzles**



BPR800 Nozzle

**AUS23R Receiver** 

AUS25R Vent with AUS25AA-1 Coupling



## How to use your Banlaw nozzle



Wipe the receiver with a clean rag to remove dust & contaminants.



Remove the nozzle from the holster. Ensure the handle is locked in the OFF position. Retract the actuator and push the nozzle on to the receiver. Release the actuator to lock it on.



Turn on the nozzle by pulling the trigger and rotating the operating handle to the ON position. If necessary, press the START button to start the pump.



Remove the nozzle by retracting the actuator. If necessary, press the STOP button to stop the pump.



Put the nozzle back in the holster and lock in place. Check the drive away indication light to make sure the nozzle is locked in place.



Put the receiver cap back on to prevent contamination.

## Filtered Vents

Protect your fuel system from the damaging effects of airborne particle contamination.

#### Filtered Vents

Heavy equipment typically operates in dusty, dirty conditions. Banlaw's filtered vent comes with a serviceable air filter within the vent cap to prevent particles from entering the tank.

- Extend the life of your fuel filters
- Reduce the incidence of blocked filters and equipment downtime.



- 10µm nominal rating
- Triple layer multi density foam
- Excellent chemical resistance
- Positive seal between mating surfaces
- Field serviceable
- High flow capability with low restriction
- High retention capacity & extended service life.

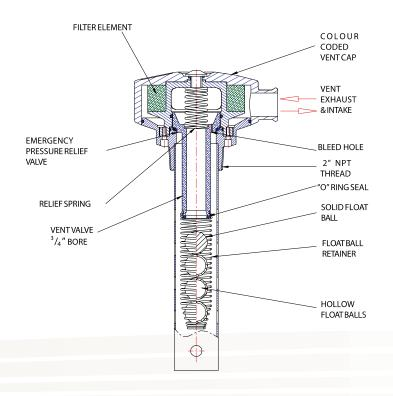
#### Features:

Itered Ven

- Suitable for flat or round top fuel tanks
- Vapour relief pressure approximately :110 kPa (Red cap) and 49kPa (Green cap)
- Minimum 3/4" N.B. throughout
- 1/16" bleed hole
- Splash tube (except on Rail spec vents)
- 2" NPT male tapered threads
- 'O' Ring seals provide reliable & extended service
- Relief valve exhaust bypasses filter element.

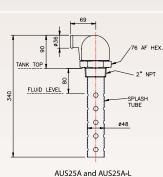


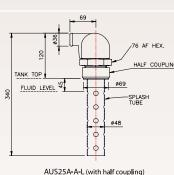
BP125A Vent Shown

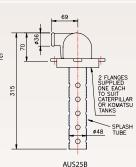


## Standard Vents

Manage flow rates to ensure protection from overfill in any operating environment.







#### Flexible vent solutions

A flexible and complete range of vents for all applications and OEMs.

#### Faster refuelling

 A Banlaw vent will cater for refeulling rates of ≤800 LPM (211GPM).

## Rugged construction

- High quality and built tough
- Made from cast aluminium. No plastic.


AUS25A-A-L Vent AUS25A Vent AUS25B Vent

#### No spill

- Patented splash tube ensures the correct operation of the float balls at all times
- Reliable and durable o'ring seals provide superior performance and service life. Guaranteed sealing under filling.


## **Vent Accessories**

Used to assist in the installation and correct positioning of vents to various tanks.





AUS25AA-1 Vent Half Coupling



| Vent Product Numbers                        |                           |            |          |                |              |          |          |  |  |  |
|---|---------------------------|------------|----------|----------------|--------------|----------|----------|--|--|--|
| Vent<br>Configuration                       | To Suit Flat<br>Top Tanks |            |          | Round<br>Tanks | Low P<br>Min | Railways |          |  |  |  |
| 2" NPT                                      | AUS25A                    | AUS25A-L   | -        | -              | -            | -        | AUS25R   |  |  |  |
| 2" NPT<br>Extended Vent                     | -                         | -          | AUS25C   | AUS25C-L       |              | -        | AUS25C-R |  |  |  |
| With Half Coupling                          | AUS25A-A                  | AUS25A-A-L | AUS25C-A | AUS25C-A-L     | -            | -        | -        |  |  |  |
| 2" NPT<br>With Hose Tail                    | AUS25A-C                  | AUS25A-C-L | AUS25C-C | AUS25C-C-L     | AUS25E-H     | AUS25E-C | -        |  |  |  |
| Flanged<br>(Tamper Proof)                   | AUS25B                    | AUS25B-L   | AUS25D   | AUS25D-L       | -            | -        | -        |  |  |  |
| Flanged<br>with Hose Tail<br>(Tamper Proof) | AUS25B-C                  | AUS25B-C-L | AUS25D-C | AUS25D-C-L     | -            | -        |          |  |  |  |
| Filtered Vent                               | BP125A                    | BP125A-L   | BP125C   | BP125C-L       | -            | -        | BP125R   |  |  |  |

Vent cap colour indicates relief pressure setting: ■ 110kPa - (16psi) ■ 49kPa - (7psi)

<sup>\*</sup>Note: AUS25E Series Vents supplied only with Gold coloured steel caps

#### **Accessories**

High quality accessories to ensure you get the best from your refuelling system.

## Banlaw **Accessories**

Banlaw's receivers, swivels, valves and anchors are made from the highest quality materials like zinc plated steel and anodized aluminium to ensure they withstand harsh everyday treatment.

Caps provide protection when the nozzle and receiver are not connected. Made from aluminium or polyurethane, they are light and durable.

Prolong the life of your equipment by only using Banlaw accessories.

We recommend the use of caps for all receiver and plugs for all nozzles to protect your equipment and prevent contamination.












Zinc Plated Steel Swivels various sizes available AUS10 Shown



various sizes available AUS50 & AUS52 Shown



Operation Sign AUSOPSIGN-2





#### **Check Valve Fuel Receiver**

## The best anti-theft mechanism

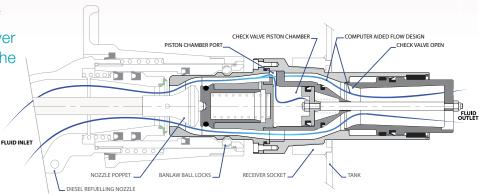
# Banlaw Check Fuel Valve Receiver \*

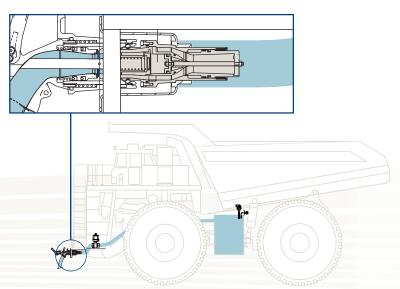
The unique, patented design of the Banlaw Check Valve Receiver is unlike any other product on the market.

- Banlaw's Check Valve
   Receiver cannot be over-ridden,
   eliminating fuel theft via the
   receiver
  - Intelligent design of the flow path generates low pressure. This prevents the increased risk of premature shut-off of pressure sensitive refuelling nozzles
- Versatile design allows installation either directly into the fuel tank or the pipework (min 2")
- Manufactured to exacting standards using high quality materials to withstand harsh operating environments
- The receiver body can be replaced without the need to drain the tank
- Model available to suit Banlaw FuelTrack™ auto ID system.

\*International patent pending







The associated diagram is for illustration purposes only and is not to scale



## Nozzle **Holster**



## Protect nozzles and minimise contamination

## Banlaw Nozzle **Holster**

Leaving a nozzle on the ground increases the risk of it being cracked or worn. It also increases dirt and contaminants that can end up in your fuel. Banlaw's nozzle holster keeps nozzles safely off the ground.

The holster also has an integrated driveaway notification system. If the nozzle is not placed correctly in the holster or is still connected to the truck the driver is alerted by an alarm.

## Lube**Central**™ FlushFace

Minimise contamination and increase flow rates during fluid transfer

## Higher flow capability

Available in NPT thread sizes to suit current industry specifications and larger configurations to maximise flow-rate capability.

## Flush face design

- Minimises contamination
- Reduces wear on mating seals and other components.

## Push to connect system

There is no need to retract the actuator collar during connection making them easier to use, particularly in tight confines.

#### Colour coded

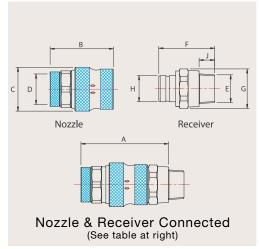
For easy identification.

#### Durable

- Ball lock latching mechanism for a stronger connection
- Unique Dry Break technology eliminates spillage
- Constructed from brass, zinc plated steel or anodized aluminium.

## Lube**Central**™ FlushFace



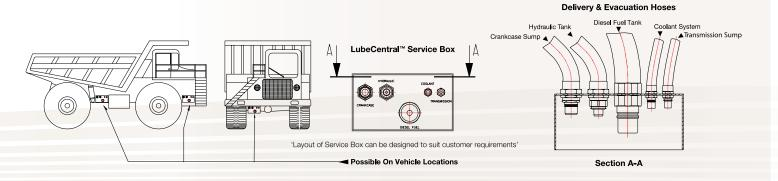


| Dimensions     |       |      |    |   |   |      |    |      |    |  |
|----------------|-------|------|----|---|---|------|----|------|----|--|
| Fitting Type   | Α     | В    | ØС | D | Е | F    | G  | ØН   | J  |  |
| BPLR1<br>BPLN1 | 91.5  | 64   | 46 | * | * | 63   | 41 | 24   | 20 |  |
| BPLR2<br>BPLN2 | 93.5  | 65   | 48 | * | * | 66   | 46 | 25   | 21 |  |
| BPLR3<br>BPLN3 | 97.0  | 68   | 50 | * | * | 67.5 | 46 | 28   | 21 |  |
| BPLR4<br>BPLN4 | 110.5 | 76.5 | 55 | * | * | 75.5 | 50 | 31.5 | 21 |  |
| BPLR5<br>BPLN5 | 115.5 | 80   | 58 | * | * | 79   | 53 | 33   | 22 |  |
| BPLR6<br>BPLN6 | 124.0 | 89.5 | 62 | * | * | 79   | 56 | 37   | 22 |  |
|                |       |      |    |   |   |      |    |      |    |  |

#### Thread Configurations - Receivers (Male) - Nozzles (Female)

Size 1 Couplings available with 1/2" & 3/4" on Receiver and 3/4" & 1" on Nozzle
Size 2,3,4 & 5 Couplings available with 3/4" & 1" on Receiver and Nozzle
Size 6 Couplings available with 1" & 1-1/4" on Receiver and Nozzle

#### On Vehicle Locations for LubeCentral™ Service Box



## Classic Range

#### Crankcase

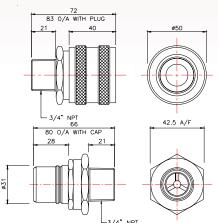
## Classic, tough fittings for every job

## Banlaw Classic **Range**

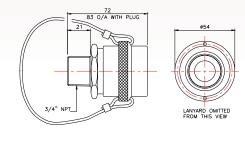
- Ball lock latching mechanism for a stronger connection between nozzle and receiver
- Delivery of a higher safe working pressure for increased safety
- Unique Dry Break technology eliminates spillage

UDG Centra

## AUS27W & AUS29W shown with optional Caps/Plugs



AUS29L shown with optional Plug



- Commonly used to fill and evacuate crankcase oils
- Safe Working PressuresAUS27W: 10 MPa (1450 psi)

AUS29W & AUS29L: 3 MPa (435 psi)

Coupled Nozzle & Receiver: 4.75 MPa (690 psi)

Max. recommended flow rate:
100 LPM (26.4 GPM) - ISO 46 oil

## **Technical Specification**

- 1. A safety factor of approx. 4 has been applied to the burst pressure in order to obtain the Safe Working Pressures (S.W.P.) quoted for the Classic Range
- 2. Unless noted otherwise, all fittings are manufactured from zinc plated steel components, fitted with Viton seals. All plugs and caps are manufactured from Acetal (plastic).

#### **Part Numbers**

| Туре      | Basic Fitting |          | Tailpiece |             | Additional Part |          |  |
|-----------|---------------|----------|-----------|-------------|-----------------|----------|--|
|           |               | 1/2" NPT | 3/4" NPT  | 1-1/16" JIC | Plug            | Cap      |  |
|           | AUS27W        | 27W-B    | STD       | 27WB/H      | -               | AUS27W-C |  |
| Crankcase | AUS29W        | 29W-B    | STD       | 29WB/H      | AUS29W-P        | -        |  |
|           | AUS29L        | 29L-B    | STD       | 29LB/H      | AUS29L-P        | -        |  |

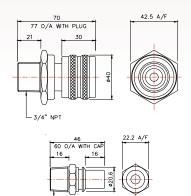
STD: supplied as standard - option not applicable

## Classic Range

#### Hydraulic



AUS32W & AUS33W shown with optional Caps/Plugs



- Commonly used to fill and evacuate hydraulic oils
- Safe Working Pressures AUS34A: 10 MPA (1450 psi) AUS41A: 10 MPA (1450 psi) Coupled Nozzle & Receiver:

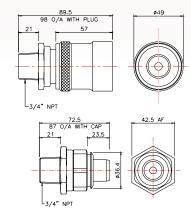
4.0 MPa (580 psi)

Max. recommended flow rate : 100 LPM (26.4 GPM) - ISO 46 oil

#### **Transmission**



AUS34A & AUS41A shown with optional Caps/Plugs

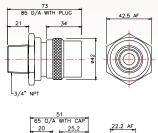


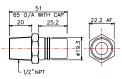
- Commonly used to fill and evacuate transmission oils
- Safe Working Pressures
  AUS32W: 4.25 MPa (615 psi)
  AUS33W: 10 MPa (1450 psi)
  Coupled Nozzle & Receiver:
  11.5 MPa (1670 psi)
- Max. recommended flow rate : 30 LPM (7.9 GPM) - ISO 46 oil

#### Coolant



AUS36A & AUS37W shown with optional Caps/Plugs





- Commonly used to fill and evacuate coolant fluids
- Safe Working Pressures AUS36A: 10 MPa (1450 psi) AUS37W: 10 MPA (1450 psi) Coupled Nozzle & Receiver: 7.5 MPa (1090 psi)
- Max. recommended flow rate : 40 LPM (10.6 GPM) -Water (estimated)

#### Part Numbers

| Туре         | Basic Fitting |          | Tailpiece |             | Additional Part |          |  |
|--------------|---------------|----------|-----------|-------------|-----------------|----------|--|
|              |               | 1/2" NPT | 3/4" NPT  | 1-1/16" JIC | Plug            | Cap      |  |
| Transmission | AUS32W        | 32W-B    | STD       | 32WB/H      | AUS32W-P        | -        |  |
|              | AUS33W        | STD      | -         | 33WB/H      | -               | AUS33W-C |  |
| Lhuduanila   | AUS34A        | *        | STD       | 34AB/H      | AUS34A-P        | -        |  |
| Hydraulic    | AUS41A        | *        | STD       | 41AB/H      | -               | AUS41A-C |  |
| Coolant      | AUS36A        | 36A-B    | STD       | 36AB/H      | AUS36A-P        | -        |  |
|              | AUS37W        | STD      | -         | 37WB/H      | -               | AUS37W-C |  |

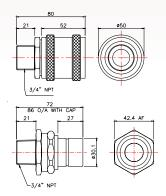
\*Not Standard Product - But can be supplied on request. STD: supplied as standard - option not applicable

## Classic Range

#### **Push to Connect**



AUS39W & AUS38W Assemblies AUS38W shown with optional Cap



Classic, tough fittings for every job

## Banlaw Classic **Range**

- Commonly used to fill and evacuate oils
- Safe Working Pressures AUS38W: 10 MPa (1450 psi) AUS39W: 1.5 MPA (217 psi) Coupled Nozzle & Receiver:

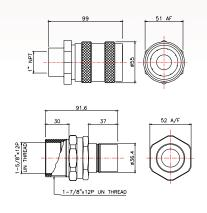
10 MPa (1450 psi)

Max. recommended flow rate :100 LPM (26.4 GPM)- ISO 46 oil

### R Series Alternative Fittings



AUS81A (R17) & AUS80A (R18) shown with optional Cap/Plug



- Alternative higher flow fittings used to fill and evacuate oils
- Safe Working Pressures AUS80A: 6 MPa (870 psi) AUS81A: 2.5 MPA (365 psi) Coupled Nozzle & Receiver: 2.5 MPa (365 psi)
- Max. recommended flow rate : 180 LPM (47.6 GPM) - ISO 46 oil

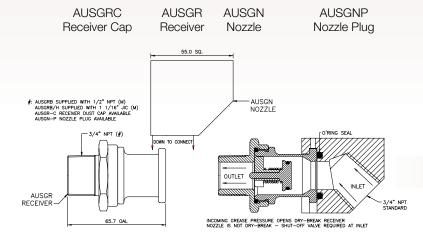
#### **Part Numbers**

| Туре                | Basic Fitting | Tailpiece |          |             | Additional Part |          |  |
|---------------------|---------------|-----------|----------|-------------|-----------------|----------|--|
|                     |               | 1/2" NPT  | 3/4" NPT | 1-1/16" JIC | Plug            | Cap      |  |
| Push to             | AUS38W        | *         | STD      | 38WB/H      | -               | AUS38W-C |  |
| connect             | AUS39W        | *         | STD      | 39WB/H      | -               | -        |  |
| Alternative         | AUS80A        | -         | -        | -           | -               | AUS80A-C |  |
| 7 III O I II GI V O | AUS81A        | -         | -        | -           | AUS81A-P        | -        |  |

\*Not Standard Product - But can be supplied on request. STD: supplied as standard - option not applicable

## Classic Range

#### Grease



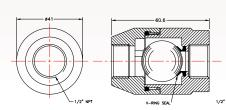
- Banlaw AUSGR & AUSGN fittings are specifically designed for the bulk transfer of grease
- Provides ease of connection
- Able to connect/disconnect under pressure, utilising a standard off the shelf valve on the delivery line
- Robust, zinc plated
- Easy to use

#### **Part Numbers**

| Type   | Nozzle |          | Recei    | Additional Part |             |        |        |
|--------|--------|----------|----------|-----------------|-------------|--------|--------|
|        |        | 3/8" NPT | 1/2" NPT | 3/4" NPT        | 1-1/16" JIC | Plug   | Cap    |
| Grease | AUSGN  | AUSGRN   | AUSGRB   | AUSGR           | AUSGRBH     | AUSGNP | AUSGRC |

## One Way Valve

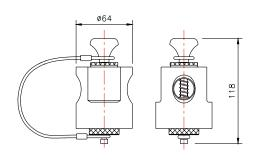




## Oil Sample Valve



AUSV3

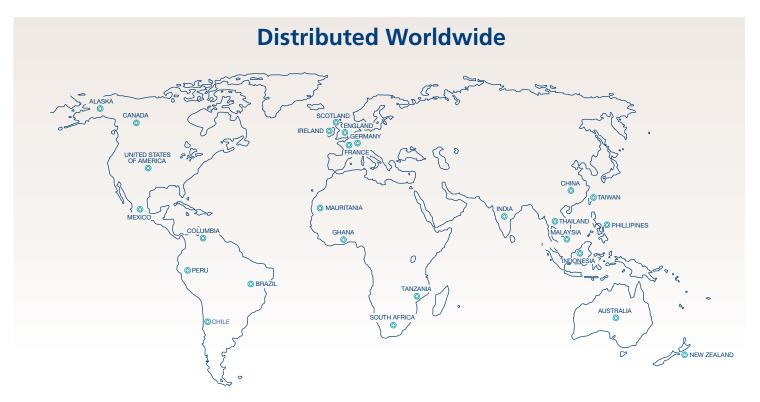




www.banlawsystems.com

## Banlaw can help you to achieve improved:

- fuel security environmental performance cost control contamination control custody transfer
  - compliance to assist with managing fuel tax credits and carbon trading schemes.



## Contact us

For information on the complete range of Banlaw products and services or for product updates please call us or visit our website.

Banlaw's extensive worldwide network of distributors and repairers can also offer prompt, factual, technical advice and product support.



t: +44 (0)1698 824431 f: +44 (0)1698 826725

w: www.banlawsystems.com e: info@banlawsystems.com

ABN 88 062 044 071

September 2008





Call your authorised **BANLAW** agent